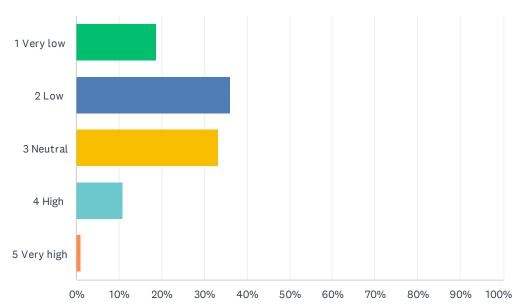
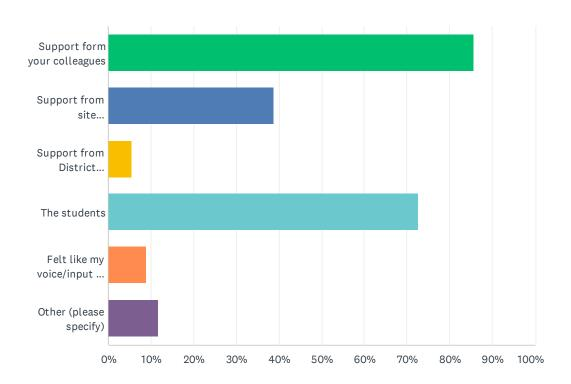
PAEA Climate Survey 2023-24 522 Members took the survey

How would you describe your morale as a PAUSD employee this year?



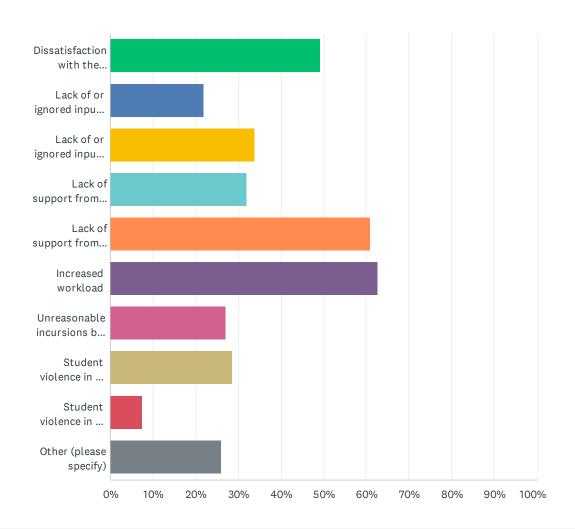
| ANSWER CHOICES | RESPONSES |
|----------------|-----------|
| 1 Very low | 18.66% |
| 2 Low | 36.06% |
| 3 Neutral | 33.33% |
| 4 High | 10.90% |
| 5 Very high | 1.05% |
| | |

What factors have positively impacted your morale this year?



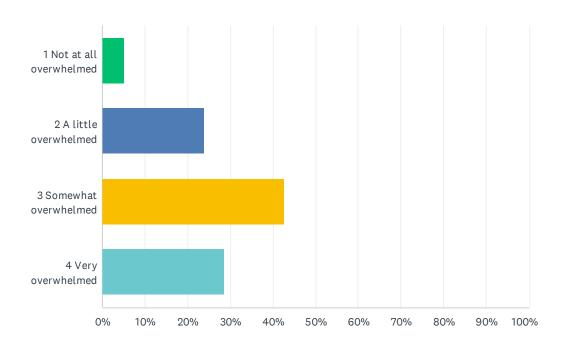
| ANSWER CHOICES | RESPONSES |
|--|-----------|
| Support form your colleagues | 85.71% |
| Support from site administrator(s) | 38.87% |
| Support from District Administrators | 5.46% |
| The students | 72.69% |
| Felt like my voice/input was listened to and respected by site/district administrators | 9.03% |
| Other (please specify) | 11.76% |
| | |

What factors have negatively impacted your morale this year? (check all that apply)



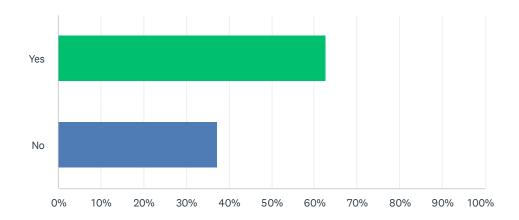
| ANSWER CHOICES | RESPONSES |
|--|-----------|
| Dissatisfaction with the handling of student disciplinary issues | 49.23% |
| Lack of or ignored input on school goals | 21.88% |
| Lack of or ignored input on curricular decisions | 33.92% |
| Lack of support from site administration | 31.95% |
| Lack of support from district administration | 61.05% |
| Increased workload | 62.58% |
| Unreasonable incursions by admin into classroom policies regarding work load and grading | 27.13% |
| Student violence in the classroom targeting others | 28.67% |
| Student violence in the classroom targeting me | 7.44% |
| Other (please specify) | 26.04% |

Considering the entire school year, how overwhelmed do you feel?



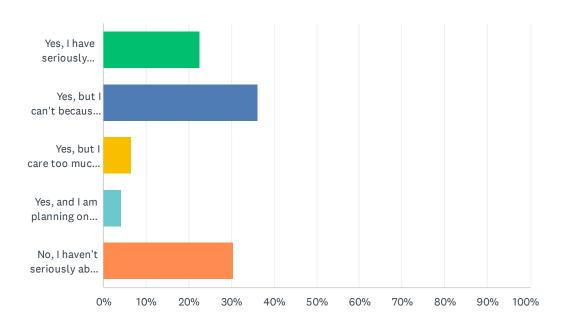
| ANSWER CHOICES | RESPONSES |
|--------------------------|-----------|
| 1 Not at all overwhelmed | 5.03% |
| 2 A little overwhelmed | 23.90% |
| 3 Somewhat overwhelmed | 42.56% |
| 4 Very overwhelmed | 28.51% |
| | |

Have you considered leaving the teaching profession?



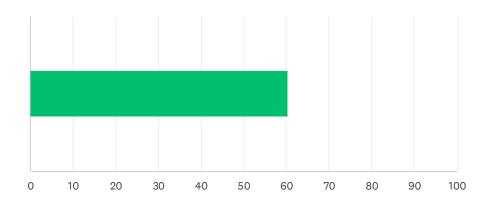
| ANSWER CHOICES | RESPONSES |
|----------------|-----------|
| Yes | 62.68% |
| No | 37.32% |
| | |

Have you thought about staying in the profession but leaving PAUSD?



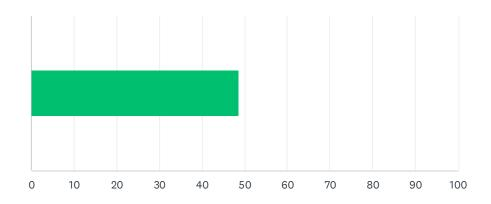
| ANSWER CHOICES | RESPONSES |
|---|-----------|
| Yes, I have seriously thought about it. | 22.62% |
| Yes, but I can't because I have too many years to be able to go to another district without a significant pay decrease. | 36.15% |
| Yes, but I care too much about my students and their families to leave. | 6.55% |
| Yes, and I am planning on leaving PAUSD in the near future. | 4.23% |
| No, I haven't seriously thought about it. | 30.44% |
| | |

Overall, how much enjoyment/fulfillment do you have at work?



| ANSWER CHOICES | AVERAGE NUMBER |
|--------------------------------|----------------------|
| 1 = not much fulfillment - 100 | = very fulfilling 60 |
| | |

Do you trust your site admin to advocate for teachers/counselors and to effectively represent site concerns to the district office?



| ANSWER CHOICES | AVERAGE NUMBER | |
|----------------------------------|----------------|----|
| 1 = not at all - 100 = very much | | 49 |
| | | |

How would you rate your level of trust in our district leadership?



| ANSWER CHOICES | AVERAGE NUMBER | |
|---------------------------------|----------------|----|
| 1= not at all - 100 = very much | | 32 |
| | | |